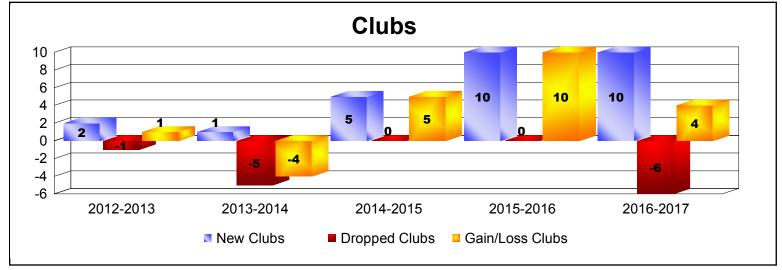
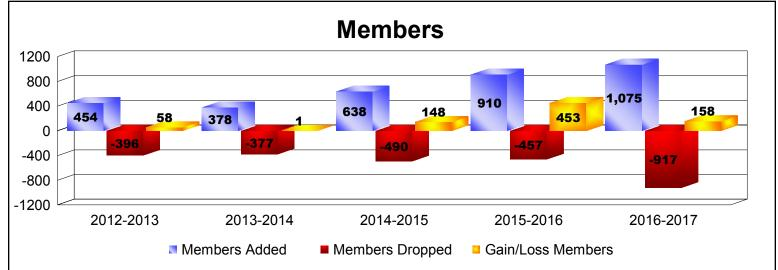
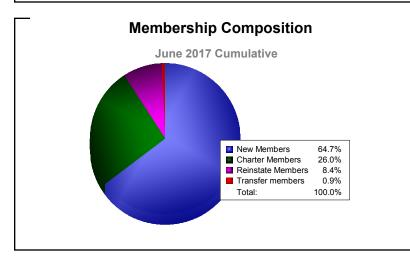
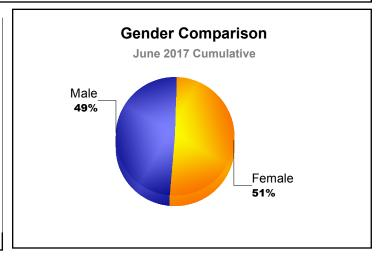
District H 1 As of June 2017 Cumulative

Year	New Clubs	Dropped Clubs	Gain/ Loss Clubs	New Members	Charter Members	Reinstate Members	Transfer Members	Total Member Added	Total Members Dropped	Gain/ Loss Members
2012-2013	2	-1	1	363	52	33	6	454	-396	58
2013-2014	1	-5	-4	235	73	63	7	378	-377	1
2014-2015	5	0	5	393	173	70	2	638	-490	148
2015-2016	10	0	10	525	295	88	2	910	-457	453
2016-2017	10	-6	4	696	279	90	10	1075	-917	158
Average	6	-2	3	442	174	69	5	691	-527	164









MBR0065 Page 1 of 1 7/21/2017 12:49:02PM